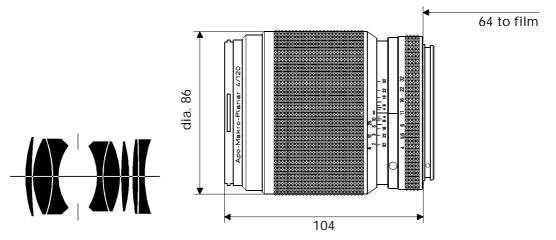
Apo-Makro-Planar[®] T* 4/120



CONTAX[®] 645

The Apo-**Makro-Planar**[®] T* 4/120 lens has been designed with the goal to create a medium format lens of outstanding performance and versatility. It covers subjects from infinity to life size (1:1) without additional accessories. And it uses the latest in optical glass with floating elements (FLE) to keep the performance on top level in the entire focusing range.

The Apo-**Makro-Planar**[®] T* 4/120 lens even reaches the extreme image quality level of dedicated Carl Zeiss S-**Planar**[®] high resolution copy lenses at life-size copying tasks, a unique benefit only available with Contax[®] cameras.

A basic type of lens design is chosen that maintains its performance characteristics very constantly on a high level over a wide range of reduction ratios or distances. Like from infinity to life-size (1:1). It is based on the **Planar**[®] lens design type, which offers very good close-up potential in the first place and has therefore also been chosen as the basis for the ultra high resolution Carl Zeiss S-**Planar**[®] lenses for the production of microchips, which are the most sophisticated lenses of our day. The Apo-**Makro-Planar**[®] T* 4/120 lens is targeted at the meticulous close-up photographer who is in full control of the

technical aspects of his picture taking situation, and who expects uncompromising image quality as reward for his efforts. He is used to do very careful and well thought placement of the focus himself, and he would not use the autofocus on his imaging projects. Considering this need from professional photographers and keen amateurs alike, the Apo-**Makro-Planar**[®] T* 4/120 lens is equipped with a high quality precision mechanism for smooth manual focusing and no autofocus.

The aperture ranges from f/4 to f/45 for both a bright viewfinder image and adequate control of depth of field in close-up photography. All aperture settings can be used with truly professional photo results, even wide open. This is due to both

the inherent qualities of the Carl Zeiss **Planar**[®] lens design and apochromatic color correction. Considering the outstanding imaging potential of this lens it has been kept remarkably lightweight and compact.

<u>Preferred use:</u> Close-ups of all kind, beauty, flowers and blossoms, nature, products, industrial, subjects with demanding details, documentation

Cat. No. of lens:	10 78 86	Entrance pupil	
Number of elements:	8	Position:	23.2mm behind the first lens vertex
Number of groups:	5	Diameter:	29.9mm
Max. aperture:	1:4	Exit pupil [*]	
Focal length:	120.1mm	Position:	25.5mm in front of the last lens vertex
Negative size:	41.5 x 56mm	Diameter:	29.8mm
Angular field 2w:	32°	Position of principal planes [*] :	
Mount:	Contax 645 Mount	H: '	22.0mm behind the first lens vertex
Filter connection:	screw-in type, thread M72 x 0.75	H':	26.6mm in front of the last lens vertex
Focusing range:	∞ bis M 1:1	Back focal distance: 93.5mm	
Aperture scale:	4 - 5.6 - 8 - 11 - 16 - 22 - 32 - 45	Distance between first	
Weight:	approx. 796 g	and last lens vertex: 51.1mm	



Performance data: Apo-Makro-Planar[®] T* 4/120 Cat. No. 10 78 86

1. MTF Diagrams

The image height u - calculated from the image center - is entered in mm on the horizontal axis of the graph. The modulation transfer T (MTF = Modulation Transfer Factor) is entered on the vertical axis. Parameters of the graph are the spatial frequencies R in cycles (line pairs) per mm given at the top of this page. The lowest spatial frequency corresponds to the upper pair of curves, the highest spatial frequency to the lower pair. Above each graph, the f-number k is given for which the measurement was made. "White" light means that the measurement was made with a subject illumination having the approximate spectral distribution of daylight. Unless otherwise indicated, the performance data refer to large object distances, for which normal photographic lenses are primarily used.

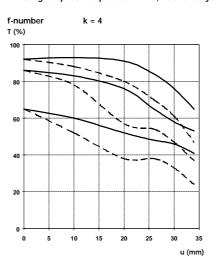
2. Relative illuminance

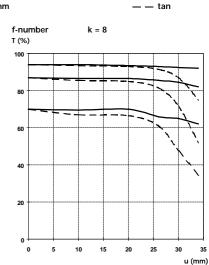
In this diagram the horizontal axis gives the image height u in mm and the vertical axis the relative illuminance E, both for full aperture and a moderately stopped-down lens. The values for E are determined taking into account vignetting and natural light decrease.

3. Distortion

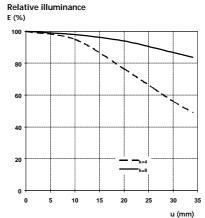
Here again the image height u is entered on the horizontal axis in mm. The vertical axis gives the distortion V in % of the relevant image height. A positive value for V means that the actual image point is further from the image center than with perfectly distortion-free imaging (pincushion distortion); a negative V indicates barrel distortion.

Modulation transfer T as a function of image height u. Slit orientation: White light. Spatial frequencies R = 10, 20 and 40 cycles/mm

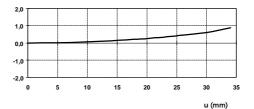


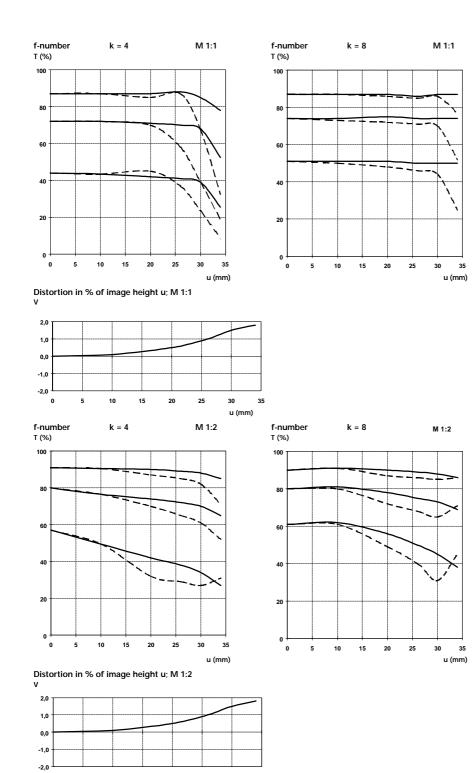


sag



Distortion in % of image height u





u (mm)

Subject to change. Printed in Germany 09.03.99



Carl Zeiss Photoobjektive D-73446 Oberkochen Telephone (07364) 20-6175 Fax (07364) 20-4045 eMail: photo@zeiss.de http://www.zeiss.de